AS AND A LEVEL % FOR PAST THREE YEARS

•AS level A grade 25%.

• AS level A-C 96%.

• A level A*, A grades 50%.

• A level A*-C 96%.

ASSESSMENT OBJECTIVES

A01

Contextual Understanding

Development of ideas that are informed by investigative contextual study of art, craft and design.

AO2 Creative Making

Select and experiment with appropriate breadth of media and processes, exercising suitable control of these to maximise creative potential.

AO3 Reflective Recording

Gather, select, organise and communicate relevant information in investigating visual and other sources.

AO4


Personal Presentation

Presentation of personal final outcomes with evidence of the processes by which they were produced.

AS LEVEL		A LEVEL	
SEPT – OCT ½ Term	NOV - MAY (Marks submitted 31 st May)	SEPT -FEB	FEB-MAY (Marks submitted 31 st May)
WORKSHOPS	ONE Coursework Unit (40%) 'Personal Creative Enquiry'	ONE Coursework Unit (36%) 'Personal Investigation'	Externally Set Assignment (24%)
	(Importance of observational drawing, extended writing and personal responses)	+ 1000/max 3000 word 'Extended Response Document'	15 hour exam (choose 1 question and develop personal response)

- Entries by 10th October
- Exam release 1st February
- Marks Entered 31st May
- Moderation (AS) 13th June 1st July

SKETCH




























TRIPS – LONDON, LIVERPOOL, NEW YORK

WELCOME TO TATE MODERN







L I F E D R A W I N G







AS/A LEVEL TIPS AND GUIDANCE



STARTING POINTS	EXAMPLES
You must:- Take own photos and collect objects/artefacts as a starting point to your work – this must directly inspire and link to your chosen personal theme. <i>Think about visiting local places of interests e.g.</i> <i>markets, antique shops, parks, beaches, farms etc.</i>	
OBSERVATIONAL DRAWING	
You must include:- Drawings from direct observation- these can be from objects, artefacts or your own photos. You must include photos of you drawing from direct observation in sketchbook. Drawings for purpose - these can be quick, expressive responses to visual stimuli. Think about sketches planning your compositions, close up studies and working drawings.	<image/>
VISITS TO MUSEUMS AND GALLERIES	
You must:- Independently visit museums and galleries- this must be documented with own photos, leaflets and annotations in your little sketchbook and link to your own work.	
CONTEXTUAL UNDERSTANDING	
You must:- Scrutinise works of Art – write like an Art critic by analysing Artists' intentions and where their work fits in time, society and the wider world. Watch TV documentaries and read Art reviews in magazines. Show how the Artists' work informs your own practise – your Artist studies must be relevant and need to demonstrate their influence on your own work Do not just copy on Artwork.	
LEARNER'S STATEMENT	
You must:- Write a Learner's statement – this is a working document that must be continually updated as your enquiry/investigation develops. <i>Comment critically on what you have been doing and</i> <i>what you are planning to do next.</i>	This replaces the 'My Intentions' document. An electronic copy is available on the WJEC website.